## **MEDIA CONSOLES**

The world leader in electric fireplaces.

## **Atwood Electric Fireplace**

**SAP-033-BW** 

#### **Media Console**

This versatile media console features plenty of cabinet space for electronic components as well as raised panels designed in a sumptuous burnished walnut finish that sets off the landscape fireplace to perfection.







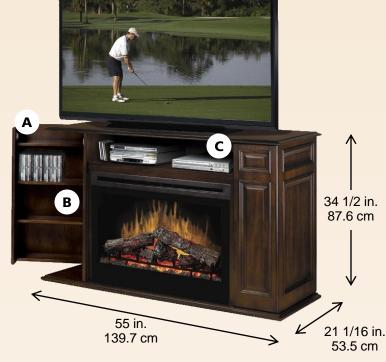
Raised panels

Component storage

Opening storage cabinets

#### **Firebox**

- 33" self-trimming widescreen electric firebox
- · Patented, life-like flame effect
- Inner glow logs molded from wood logs for incredible realism
- On-demand heat with thermostat control warms a room or area of up to 400 sq. ft.
- Interior light and flame speed control
- · Flame operates with or without heat
- 2¢ / hour with flame only
   7¢ / hour with flame and heat\*
- 120 Volts / 1,000 Watts / 3,415 BTU



	Component Inches				cm			
	Storage	W	Н	D	W	Н	D	
	A – Top shelf	16	5.25	6.25	40.6	13.3	15.8	
	B – Lower shelves	16	8.25	6.25	40.6	13.3	15.8	
	C – Center	34.3	6.5	18.5	87	16.5	47	





#### TV and accessories not included

Model #	Description	lbs / kg	UPC	Wty.†	Carton Dimension	s (W x H x D)	Cube	
SAP-033-BW	Burnished walnut media console package with 33" self trimming electric firebox.	233 / 106			Inches	cm	ft³	m³
Package consists of two cartons:	DF3033ST – 33" electric firebox EM-BW-033 – Media console	60 / 27.5 173 / 78.6	781052 054271 781052 054332	5 yr. 1 yr.	37.3 x 27.6 x 13 25 x 16.9 x 68.4	94.6 x 70.1 x 33 63.5 x 42.9 x 173.7	7.7 16.7	0.22 0.47

The world leader in electric fireplaces.

## **Atwood Electric Fireplace**

SGFP-033-BW

#### **Media Console**

This versatile media console features plenty of cabinet space for electronic components as well as raised panels designed in a sumptuous burnished walnut finish that sets off the landscape fireplace to perfection.







Raised panels Component storage

Opening storage cabinets

#### **Firebox**

- 33" self-trimming widescreen electric firebox
- Patented, life-like flame effect
- Light shines and reflects off the asymmetrical-sized glass pieces creating an effect that is as alluring as it is contemporary
- On-demand heat with thermostat control
- Interior light and flame speed control
- Flame operates with or without heat
- 2¢ / hour with flame only
   7¢ / hour with flame and heat\*
- 120 Volts / 1.000 Watts / 3.415 BTU



Component	Inches			cm			
Storage	W	Н	D	W	H	D	
A – Top shelf	16	5.25	6.25	40.6	13.3	15.8	
B – Lower shelves	16	8.25	6.25	40.6	13.3	15.8	
C – Center	34.3	6.5	18.5	87	16.5	47	





TV and accessories not included

Model #	Description	lbs / kg	UPC	Wty.†	Carton Dimension	s (W x H x D)	Cube	
SGFP-033-BW	Burnished walnut media console package with 33" self trimming electric firebox.				Inches	cm	ft³	m³
Package consists of two cartons:	DFG3033 – 33 " electric firebox EM-BW-033 – Media console	60 / 27.5	781052 061316 781052 054332	5 yr. 1 vr.	37.3 x 27.6 x 13 25 x 16.9 x 68.4	94.6 x 70.1 x 33 63.5 x 42.9 x 173.7	7.7 16.7	0.22 0.47
	LIN 517 000 Middle concold	170770.0	701002 004002	1 91.	20 X 10.0 X 00.4	00.0 X 42.0 X 170.7	10.7	0.47

The world leader in electric fireplaces.

## **Bennett Electric Fireplace**

#### SMP-155G-E-ST

#### **Media Console**

An elegant companion for the home theater, the Bennett Media Console combines convenience and style with ample storage and a reinforced platform for televisions up to 60" in size.



Storage cabinets



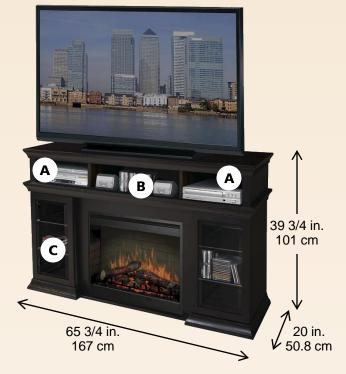
Component storage



Elegant hearth

#### **Firebox**

- 26" self-trimming electric firebox
- Patented, life-like flame effect
- Inner glow logs molded from wood logs for incredible realism
- On-demand heat with thermostat control warms a room or area of up to 400 sq. ft.
- · Interior light and flame speed control
- Flame operates with or without heat
- 3¢ / hour with flame only
   8¢ / hour with flame and heat\*
- 120 Volts / 1,440 Watts / 4,915 BTU



Component Storage	Inches			cm			
Component Storage	W	Н	D	W	Н	D	
A – Top outside shelves	18	6.75	20	45.7	17.1	50.8	
B – Top center	19.75	6.75	20	50.2	17.1	50.8	
C – Sides	13	24.75*	17.75	33	62.9*	45.1	

<sup>\*</sup>Two adjustable shelves





#### TV and accessories not included

Model #	Description	lbs / kg	UPC	Wty.†	Carton Dimension	s (W x H x D)	Cube	
SMP-155G-E-ST	Espresso media console package with 26" self trimming electric firebox.	278 / 127			Inches	cm	ft³	m³
Package consists of two cartons:	DF2608 – 26" electric firebox SSE-E-1555G – Media console	48 / 21.8 230 / 105	781052 052161 781052 048164	2 yr. 1 yr.	31.6 x 26.2 x 12.4 23.3 x 14.1 x 69.1	80.4 x 66.5 x 31.5 59.1 x 35.8 x 175.5	5.9 13.1	0.17 0.37

The world leader in electric fireplaces.

## **Brookings Electric Fireplace**

GDS25-E1055

#### **Media Console**

This transitional style media console features interchangeable door panels that allow a range of looks and function. Glass and wood inserts provide a choice of style while the fabric insert allows the option of hiding speakers inside the unit for a clean aesthetic. Finishing touches include the raised base and leg detail and cord management system.



Component Raise



Raised base and leg detail

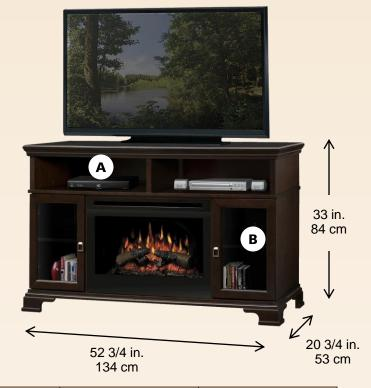


Storage cabinets

#### **Firebox**

storage

- 25" self-trimming widescreen electric firebox
- · Patented, life-like flame effect
- On-demand heat with thermostat control
- Flame operates with or without heat
- 1¢ / hour with flame only
   4¢ / hour with flame and heat\*
- 120 Volts / 880 Watts / 3.000 BTU



Component	Inches			cm			
Storage	w	Н	D	W	Н	D	
A – Top L/R sides B – Sides	23.5 10.5	6.5 19	19.5 18.75	59.7 26.7	16.5 48.3	49.5 47.6	





#### TV and accessories not included

Model #	Description	lbs / kg	UPC	Wty.†	Carton Dimension	s (W x H x D)	Cube	
GDS25-E1055	widescreen electric firebox.	TBD			Inches	cm	ft³	m³
Package consists of two cartons:	widescreen electric firebox.  Package consists of DF2550 – 25" widescreen electric firebox	39.6 / 18 TBD	781052 057395 781052 059689	2 yr. 1 yr.	29.6 x 23.4 x 12.9 54.6 x 16.6 x 22.9	75.2 x 59.4 x 32.8 139 x 43 x 58	5.2 12	0.15 0.39

The world leader in electric fireplaces.

## **Brookings Electric Fireplace**

### GDS25-E1055G

#### **Media Console**

This transitional style media console features interchangeable door panels that allow a range of looks and function. Glass and wood inserts provide a choice of style while the speaker fabric insert allows the option of hiding speakers inside the unit for a clean aesthetic. Finishing touches include the raised base and leg detail and cord management system.





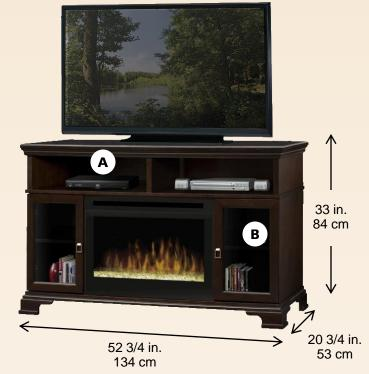
Component storage

Raised base and leg detail

Storage cabinets

#### **Firebox**

- 25" self-trimming widescreen electric firebox
- Patented, life-like flame effect
- Light shines and reflects off the asymmetrical-sized glass pieces creating an effect that is as alluring as it is contemporary
- On-demand heat with thermostat control
- · Flame operates with or without heat
- 1¢ / hour with flame only
   4¢ / hour with flame and heat\*
- 120 Volts / 880 Watts / 3,000 BTU



Component	Inches			cm			
Storage	W	Н	D	W	Н	D	
A – Top L/R sides	23.5	6.5	19.5	59.7	16.5	49.5	
B – Sides*	10.5	19	18.75	26.7	48.3	47.6	

Shown with glass door panels





No carbon monoxide or emissions, glass stays cool-to-touch

TV and accessories not included

Model #	Description	lbs / kg	UPC	Wty.†	Carton Dimension	s (W x H x D)	Cube	4
GDS25-E1055G	Espresso media console package with 25" self trimming widescreen electric firebox.				Inches	cm	ft³	m³
Package consists of two cartons:	DFG2562–25" widescreen electric firebox DM25-E1055 – Media console	40 / 18 137 / 62	781052 061552 781052 059689	2 yr. 1 yr.	29.6 x 23.4 x 12.9 54.6 x 16.6 x 22.9	75.2 x 59.4 x 32.8 139 x 43 x 58	5.2 12	0.15 0.39

The world leader in electric fireplaces.

## **Cornet Electric Fireplace**

DFP905B

#### **Media Console**

The Cornet's smartly styled open cabinet complements today's technology with clean, contemporary lines and a black satin finish. Fixed wooden shelves offer sturdy storage space for components and media while pass-through sides allow quick access to wiring and connections.



To and a second



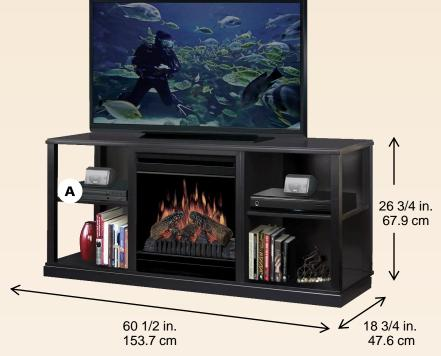
Component Media storage

Pass-through sides

#### **Firebox**

storage

- 20" electric firebox
- Patented, life-like flame effect
- On-demand heat with thermostat control warms a room or area of up to 400 sq. ft.
- Flame operates with or without heat
- 2¢ / hour with flame only
   7¢ / hour with flame and heat\*
- 120 Volts / 1,500 Watts / 5,120 BTU



Component	Component Inches					
Storage	W	Н	D	W	Н	D
A –Sides	16.8	24*	18.8	42.5	61*	47.6

<sup>\*</sup>One adjustable shelf





#### TV and accessories not included

Model #	Description	lbs / kg	UPC	Wty.†	Carton Dimension	s (W x H x D)	Cube	
DFP905B	Black media console package with 20" trimless electric firebox.				Inches	cm	ft³	m³
Package consists of two cartons:	DF203A – 20" electric firebox DM905B - Mantel	35 / 15.9 100 / 45.5	781052 056589 781052 057012	1 yr. 1 yr.	24 x 27 x 13 65 x 22.5 x 14.8	61 x 68.6 x 33 165.1 x 57.2 x 37.5	4.9 12.5	0.14 0.35

The world leader in electric fireplaces.

## **Corry Electric Fireplace**

#### **DFP6854B**

#### **Media Console**

High tech meets high fashion in this stunning media console fireplace!
Designed to support up to a 52" flatscreen TV, this unit offers sophisticated styling as well as storage for both home theater components and digital media.







Media storage

Component Storage

Trim detail

#### **Firebox**

- 26" self-trimming electric firebox
- Patented, life-like flame effect
- On-demand heat with thermostat control warms a room or area of up to 400 sq. ft.
- Flame operates with or without heat
- Flame speed/interior light control
- 3¢ / hour with flame only 8¢ / hour with flame and heat\*
- 120 Volts / 1,440 Watts / 4,915 BTU



Component	Inches			cm			
Storage	W	Н	D	W	Н	D	
A – Top center	40.5	5.3	16.5	102.9	13.3	41.9	
B – Sides	6.3	22*	16.5	15.9	55.9*	41.9	

<sup>\*</sup>One adjustable shelf





#### TV and accessories not included

Model #	Description	lbs / kg	UPC	Wty.†	Carton Dimensions (W x H x D)		Cube	
DFP6854B	Black media console package with 26" self trimming electric firebox.	180 / 81.6			Inches	cm	ft³	m³
Package consists of two cartons:	DF2690 – 26" electric firebox DM6854B – Media console	53 / 24.1	781052 054264 781052 053564	2 yr. 1 vr.	31.6 x 26.2 x 12.4 22.8 x 13.4 x 49.9	80.4 x 66.5 x 31.5 57.8 x 34 x 126.7	5.9 8.8	0.17 0.25
	DIVIDUO-1 INIEGIIA COTISOILE	121 / 51.5	701032 033304	' yı.	22.0 x 13.4 x 49.9	37.0 X 34 X 120.7	0.0	0.23

The world leader in electric fireplaces.

## **Geneva Electric Fireplace**

#### PGDS25-BMA1064

#### **Media Console**

Clean, contemporary lines define this media console. The Geneva features smoked-glass door cabinets with adjustable shelves. Optional matching pier cabinets provide enough storage to organize any living space or media room.



Component storage



Raised metal base

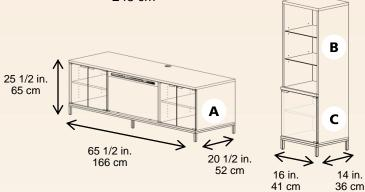


Clean lines

#### **Firebox**

- 25" self-trimming widescreen electric firebox
- · Patented, life-like flame effect
- On-demand heat with thermostat control
- · Flame operates with or without heat
- 2¢ / hour with flame only
   7¢ / hour with flame and heat\*
- 120 Volts / 880 Watts / 3,000 BTU









Component	Inches			cm			
Storage	W	Н	D	w	Н	D	
A - Side shelves	18.25	19	20	46.4	48.3	50.8	
B – Upper pier	14.5	33.5	12.5	36.8	85.1	31.8	
C – Lower pier	14.5	19	12.5	36.8	48.3	31.8	

TV and accessories not included

Model #	Description	lbs / kg	UPC	Wty.†	Carton Dimensions (W x H x D)		Cube	
PGDS25-BMA1064	Mocha media console package with 25" self trimming widescreen electric firebox.	329.6 / 149.6			Inches	cm	ft <sup>3</sup>	m <sup>3</sup>
Package consists of three cartons:	DF2550 – 25" widescreen electric firebox DM25-BMA1064 – Media console DP25-BMA1064-P – Pier cabinets	39.6 / 18 143 / 64.9 147 / 66.7	781052 057395 781052 059658 781052 059665	2 yr. 1 yr. 1 yr.	29.6 x 23.4 x 12.9 68.7 x 11.2 x 24 58.3 x 18.4 x 31.1	75.2 x 59.4 x 32.8 174 x 28 x 61 148 x 47 x 79	5.2 10.7 19.3	0.15 0.30 0.55

The world leader in electric fireplaces.

## Geneva Electric Fireplace PGDS25-BMA1064-CB

#### **Media Console**

Clean, contemporary lines define this media console. The Geneva features smoked-glass door cabinets with adjustable shelves. Optional matching pier cabinets provide enough storage to organize any living space or media room.



Component



Raised metal



Clean lines

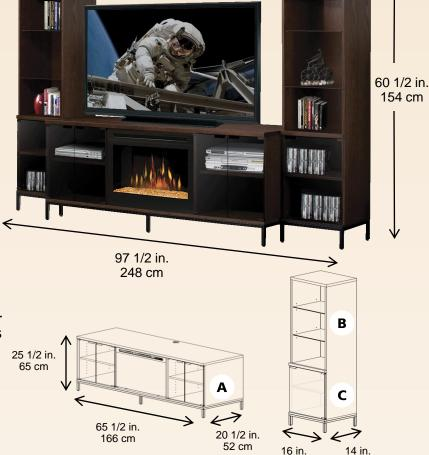
#### **Firebox**

- 25" self-trimming widescreen electric firebox
- Patented, life-like flame effect
- Light shines and reflects off the asymmetricalsized glass pieces creating an effect that is as alluring as it is contemporary
- On-demand heat with thermostat control
- · Flame operates with or without heat
- 2¢ / hour with flame only
   7¢ / hour with flame and heat\*
- 120 Volts / 880 Watts / 3,000 BTU





No carbon monoxide or emissions, glass stays cool-to-touch



Component	Inches			cm			
Storage	w	Н	D	w	Н	D	
A - Side shelves	18.25	19	20	46.4	48.3	50.8	
B – Upper pier	14.5	33.5	12.5	36.8	85.1	31.8	
C – Lower pier	14.5	19	12.5	36.8	48.3	31.8	

36 cm

41 cm

#### TV and accessories not included

Model #	Description	Ibs / kg UPC Wty.† Carton Dimensions (W x H x D)		s (W x H x D)	Cube			
PGDS25-BMA1064- CB	Mocha media console package with 25" self trimming widescreen electric firebox.	329.6 / 149.6			Inches	cm	ft <sup>3</sup>	m³
Package consists of three cartons:	DFG2562-25" widescreen electric firebox	40 / 18	781052 061552	2 yr.	29.6 x 23.4 x 12.9	75.2 x 59.4 x 32.8	5.2	0.15
tilico cartoris.	DM25-BMA1064 – Media console DP25-BMA1064-P – Pier cabinets	143 / 64.9	781052 059658 781052 059665	1 yr. 1 vr.	68.7 x 11.2 x 24 58.3 x 18.4 x 31.1	174 x 28 x 61 148 x 47 x 79	10.7 19.3	0.30

The world leader in electric fireplaces.

## Gibbons Electric Fireplace

**SAP-350-B** 

#### **Media Console**

Classic lines and a clean, simple form allow the Gibbons to beautifully complement any décor, while its handsome matte black finish sets the perfect stage for today's TVs (up to 52" in size). Components slide easily into the open shelf above the firebox and six storage drawers provide plenty of space to keep accessories and media neatly out of sight.





Full hearth



Component storage

Storage drawers



- 25" self-trimming widescreen electric firebox
- Patented, life-like flame effect
- On-demand heat with thermostat control
- Flame operates with or without heat
- 2¢ / hour with flame only
   7¢ / hour with flame and heat\*
- 120 Volts / 880 Watts / 3.000 BTU



Component	Inches			cm			
Storage	W	Н	D	W	Н	D	
A – Top center	24.5	5.5	15	62.2	14	38.1	
B – Drawers	7.75	5	10.25	19.7	12.7	26	





#### TV and accessories not included

Model #	Description	lbs / kg	UPC	Wty.†	Carton Dimensions (W x H x D)		Cube	
SAP-350-B	Black media console package with 25" self trimming	220.6/			Inches	cm	ft³	m³
Package consists of	widescreen electric firebox.  DF2550 – 25" widescreen electric firebox	100.3 39.6 / 18	781052 057395	2 yr.	29.6 x 23.4 x 12.9	75.2 x 59.4 x 32.8	5.2	0.15
two cartons:	SAM-B-3500 – Media console	181 / 82.3	781052 057595 781052 056992	1 yr.	57.4 x 19.7 x 21.7	145.8 x 50 x 55.1	14.2	0.13

The world leader in electric fireplaces.

## Gibbons Electric Fireplace

SGFP-350-B

#### **Media Console**

Classic lines and a clean, simple form allow the Gibbons to beautifully complement any décor, while its handsome matte black finish sets the perfect stage for today's TVs (up to 52" in size). Components slide easily into the open shelf above the firebox and six storage drawers provide plenty of space to keep accessories and media neatly out of sight.







Component storage

Full hearth Stora

Storage drawers

#### **Firebox**

- 25" self-trimming widescreen electric firebox
- Patented, life-like flame effect
- Light shines and reflects off the asymmetrical-sized glass pieces creating an effect that is as alluring as it is contemporary
- · On-demand heat with thermostat control
- Flame operates with or without heat
- 2¢ / hour with flame only
   7¢ / hour with flame and heat\*
- 120 Volts / 880 Watts / 3,000 BTU



Component	Inches			cm			
Storage	W	Н	D	W	Н	D	
A – Top center	24.5	5.5	15	62.2	14	38.1	
B – Drawers	7.75	5	10.25	19.7	12.7	26	





TV and accessories not included

Description	lbs / kg	UPC	Wty.†	Carton Dimensions (W x H x D)		Cube	
Black media console package with 25" self trimming	220.6/			Inches	cm	ft <sup>3</sup>	m³
DFG2562–25" widescreen electric firebox	40 / 18	781052 061552	2 yr.	29.6 x 23.4 x 12.9	75.2 x 59.4 x 32.8	5.2	0.15
SAM-B-3500 – Media console	181 / 82.3	781052 056992	1 yr.	57.4 x 19.7 x 21.7	145.8 x 50 x 55.1	14.2	0.40
	Black media console package with 25" self trimming widescreen electric firebox.  DFG2562–25" widescreen electric firebox	Black media console package with 25" self trimming widescreen electric firebox. 100.3  DFG2562–25" widescreen electric firebox 40 / 18	Black media console package with 25" self trimming widescreen electric firebox. 100.3  DFG2562-25" widescreen electric firebox 40 / 18 781052 061552	Black media console package with 25" self trimming widescreen electric firebox.  DFG2562-25" widescreen electric firebox  40 / 18  781052 061552  2 yr.	Black media console package with 25" self trimming widescreen electric firebox.  DFG2562-25" widescreen electric firebox  40 / 18  781052 061552  2 yr.  29.6 x 23.4 x 12.9	Black media console package with 25" self trimming widescreen electric firebox.   220.6 / 100.3   100.3   29.6 x 23.4 x 12.9   75.2 x 59.4 x 32.8	Black media console package with 25" self trimming   220.6 / 100.3

The world leader in electric fireplaces.

## Langley Electric Fireplace

SMP-160-E-ST

#### **Media Console**

This all-in-one media console provides storage for A/V components, integrated cord management, and a platform for up to a 52" plasma or LCD display. Clean lines and an espresso finish allow a seamless blend between home electronics and home décor.







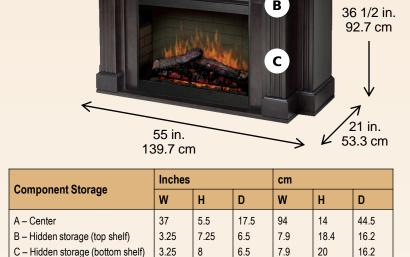
Hidden storage

Stepped design

Component storage

#### **Firebox**

- 26" self-trimming electric firebox
- · Patented, life-like flame effect
- Inner glow logs molded from wood logs for incredible realism
- On-demand heat with thermostat control warms a room or area of up to 400 sq. ft.
- Interior light and flame speed control
- Flame operates with or without heat
- 3¢ / hour with flame only 8¢ / hour with flame and heat\*
- 120 Volts / 1,440 Watts / 4,915 BTU







#### TV and accessories not included

Model #	Description	lbs / kg	UPC	Wty.†	Carton Dimensions (W x H x D)		Cube	
SMP-160-E-ST	Espresso media console package with 26" self trimming electric firebox.	218 / 99.1			Inches	cm	ft³	m³
Package consists of two cartons:	DF2608 – 26" electric firebox SSE-E-1600 – Media console	48 / 21.8 170 / 77.3	781052 052161 781052 044746	2 yr. 1 yr.	31.6 x 26.2 x 12.4 32.6 x 17.3 x 58.1	80.4 x 66.5 x 31.5 82.9 x 43.8 x 147.6	5.9 18.9	0.17 0.54

The world leader in electric fireplaces.

## Logan Electric Fireplace

#### **DFP4974BW**

#### **Media Console**

Clean lines and a burnished walnut finish make this fireplace the ideal entertainment center for any room. Plenty of sturdy shelving provides an organized home for electronic components and support for a flat screen TV up to 60".



Rounded corners



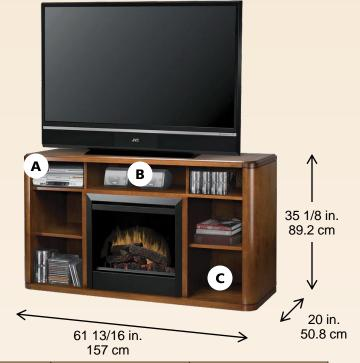
Media storage



Component storage

#### **Firebox**

- 23" self-trimming electric firebox
- · Patented, life-like flame effect
- On-demand heat with thermostat control warms a room or area of up to 400 sq. ft.
- Flame operates with or without heat
- 2¢ / hour with flame only
   7¢ / hour with flame and heat\*
- 120 Volts / 1,375 Watts / 4,695 BTU



Component	Inches			cm			
Storage	W	Н	D	w	Н	D	
A – Top sides	16.5	7	17	41.9	17.8	43.2	
B – Top center	27.3	7	17	69.2	17.8	43.2	
B – Sides	16.5	32.3*	17	41.9	41.9*	43.2	

\*One adjustable shelf





#### TV and accessories not included

Model #	Description	lbs / kg	UPC	Wty.†	Carton Dimensions (W x H x D)		Cube	
DFP4974BW	Burnished walnut media console package with 23" electric firebox and black trim.	236 / 108			Inches	cm	ft <sup>3</sup>	m³
Package consists of two cartons:	DF2305 – 23" electric firebox DM4974BW – Media console	47 / 21.4 189 / 86	781052 042926 781052 053991	1 yr. 1 yr.	29 x 27 x 14 23.4 x 12.8 x 65.3	73.7 x 68.6 x 35.6 59.5 x 32.6 x 165.9	6.3 11.4	0.18 0.32

The world leader in electric fireplaces.

## **Lucas Electric Fireplace**

#### GDS20-OK9151

#### **Media Console**

Classic lines and a clean, simple form beautifully complement any décor, while its warm oak finish sets the perfect stage for flat panel TVs. The open shelves provide plenty of space to keep accessories and media neatly out of sight.







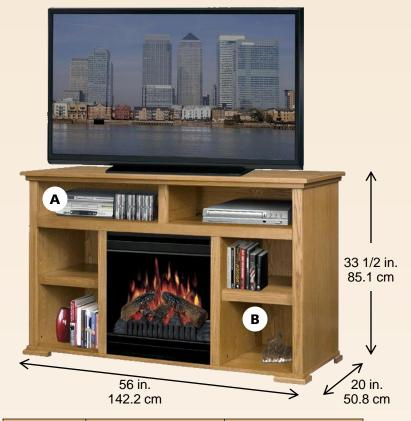
Media storage

Component storage

Stepped trim

#### **Firebox**

- 20" trimless electric firebox
- Patented, life-like flame effect
- On-demand heat with thermostat control warms a room or area of up to 400 sq. ft.
- Flame operates with or without heat
- 2¢ / hour with flame only 7¢ / hour with flame and heat\*
- 120 Volts / 1,440 Watts / 4,915 BTU



Component	Inches			cm			
Storage	W	Н	D	W	Н	D	
A – Top	24	6.9	18.75	61.2	17.5	47.6	
B – Sides	13.2	20.5	18.75	33.4	52.1	47.6	





No carbon monoxide or emissions, glass stays cool-to-touch

#### TV and accessories not included

Model #	Description	lbs / kg	UPC	Wty.†	Carton Dimensions (W x H x D)		Cube	
GDS20-OK9151	Oak media console package with 20" self trimming electric firebox.	176 / 80			Inches	cm	ft³	m³
Package consists of two cartons:	DF203A – 20" compact fireplace DM20-OK9151 – Media console	35 / 15.9 141 / 64.1	781052 056589 781052 057616	1 yr. 1 yr.	24 x 27 x 13 59.1 x 12.4 x 23.4	61 x 68.6 x 33 150.1 x 31.5 x 59.4	4.9 9.9	0.14 0.28

The world leader in electric fireplaces.

## Marana Electric Fireplace

**SAP-500-B** 

#### **Media Console**

Elevated above a modern stainless steel firebox enclosure, the sturdy, smoked-glass top creates a sleek display space for the latest wide-screen TVs. Black lacquered cabinets, accented with smoked-glass doors, provide ample room for storing equipment, DVDs and other essentials.







Stainless steel Ele firebox enclosure top

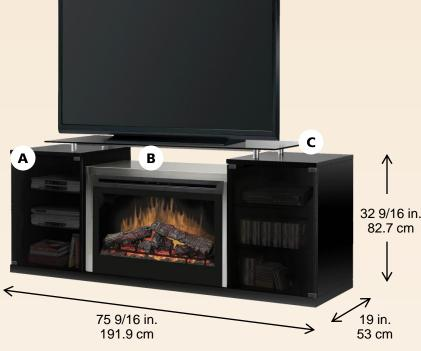
Elevated glass

Smoked glass cabinet doors

#### **Firebox**

- 33" self-trimming widescreen electric firebox
- Patented, life-like flame effect
- Inner glow logs molded from wood logs for incredible realism
- On-demand heat with thermostat control warms a room or area of up to 400 sq. ft.
- Interior light and flame speed control
- · Flame operates with or without heat
- 2¢ / hour with flame only
   7¢ / hour with flame and heat\*
- 120 Volts / 1,000 Watts / 3,415 BTU

TV and accessories not included



Component	Inches			cm		
Storage	W	Н	D	W	Н	D
A – Sides	18	28*	20	45.7	71.1*	50.8
B – Center opening	36	4.5	16.5	91.4	11.4	41.9
C – Glass shelf	57.25	0.4	21	144.9	1	50

<sup>\*</sup>Two adjustable shelves





Model #	Description	lbs / kg	UPC	Wty.†	Carton Dimensions (W x H x D)		Cube	
SAP-500-B	Black media console package with 33" self trimming electric firebox.	320 / 146			Inches	cm	ft <sup>3</sup>	m³
Package consists of three cartons:	DF3033ST – 33" electric firebox SAM-B-5000B – Media console base	60 / 27.5 176 / 80	781052 054271 781052 056114	5 yr. 1 vr.	37.3 x 27.6 x 13 23 x 9.9 x 73.3	94.6 x 70.1 x 33 58.4 x 25.1 x 186.2	7.7 9.6	0.22
a noo santono.	SAM-B-5000T – Media console top	84 / 38.2	781052 056121	1 yr.	24 x 5.1 x 61	61 x 13 x 154.9	4.3	0.27

The world leader in electric fireplaces.

## Marana Electric Fireplace

SGFP-500-B

#### **Media Console**

Elevated above a modern stainless steel firebox enclosure, the sturdy, smoked-glass top creates a sleek display space for the latest wide-screen TVs. Black lacquered cabinets, accented with smoked-glass doors, provide ample room for storing equipment, DVDs and other essentials.






Stainless steel Ele firebox enclosure top

Elevated glass Smoke

Smoked glass cabinet doors

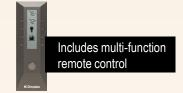
#### **Firebox**

- 33" self-trimming widescreen electric firebox
- Patented, life-like flame effect
- Light shines and reflects off the asymmetrical-sized glass pieces creating an effect that is as alluring as it is contemporary
- On-demand heat with thermostat control
- · Interior light and flame speed control
- Flame operates with or without heat
- 2¢ / hour with flame only
   7¢ / hour with flame and heat\*
- 120 Volts / 1.000 Watts / 3.415 BTU



Component	Inches	ches			cm		
Storage	W	Н	D	w	Н	D	
A – Sides	18	28*	20	45.7	71.1*	50.8	
B – Center opening	36	4.5	16.5	91.4	11.4	41.9	
C – Glass shelf	57.25	0.4	21	144.9	1	50	

<sup>\*</sup>Two adjustable shelves





TV and accessories not included

Model #	Description	lbs / kg	UPC	Wty.†	Carton Dimensions (W x H x D)		Cube	
SGFP-500-B	Black media console package with 33" self trimming electric firebox.	320 / 146			Inches	cm	ft <sup>3</sup>	m³
Package consists of three cartons:	DFG3033 – 33 " electric firebox SAM-B-5000B – Media console base SAM-B-5000T – Media console top	60 / 27.5 176 / 80 84 / 38.2	781052 061316 781052 056114 781052 056121	5 yr. 1 yr. 1 yr.	37.3 x 27.6 x 13 23 x 9.9 x 73.3 24 x 5.1 x 61	94.6 x 70.1 x 33 58.4 x 25.1 x 186.2 61 x 13 x 154.9	7.7 9.6 4.3	0.22 0.27 0.12

The world leader in electric fireplaces.

## Marana Electric Fireplace

SAP-500-C

#### **Media Console**

Elevated above a modern stainless steel firebox enclosure, the sturdy, smoked-glass top creates a sleek display space for the latest wide-screen TVs. Medium cherry cabinets, accented with smoked-glass doors, provide ample room for storing equipment, DVDs and other essentials.







Stainless steel Ele firebox enclosure top

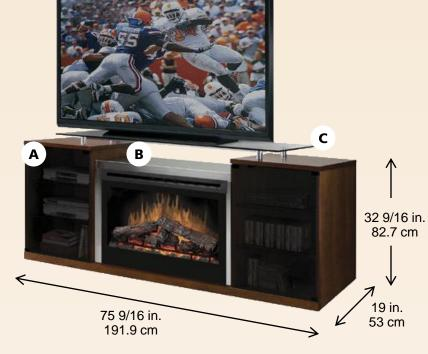
Elevated glass

Smoked glass cabinet doors

#### **Firebox**

- 33" self-trimming widescreen electric firebox
- Patented, life-like flame effect
- Inner glow logs molded from wood logs for incredible realism
- On-demand heat with thermostat control warms a room or area of up to 400 sq. ft.
- Interior light and flame speed control
- · Flame operates with or without heat
- 2¢ / hour with flame only
   7¢ / hour with flame and heat\*
- 120 Volts / 1,000 Watts / 3,415 BTU

TV and accessories not included



Component	Inches			cm		
Storage	w	Н	D	w	Н	D
A – Sides	18	28*	20	45.7	71.1*	50.8
B – Center opening	36	4.5	16.5	91.4	11.4	41.9
C – Glass shelf	57.25	0.4	21	144.9	1	50

<sup>\*</sup>Two adjustable shelves





No carbon monoxide or emissions, glass stays cool-to-touch

Model #	Description	lbs / kg	UPC	Wty.†	Carton Dimensions (W x H x D)		Cube	
SAP-500-C	Black media console package with 33" self trimming electric firebox.	320 / 146			Inches	cm	ft <sup>3</sup>	m³
Package consists of three cartons:	DF3033ST – 33" electric firebox SAM-C-5000B – Media console base SAM-C-5000T – Media console top	60 / 27.5 176 / 80 84 / 38.2	781052 054271 781052 054516 781052 054523	5 yr. 1 yr. 1 yr.	37.3 x 27.6 x 13 23 x 9.9 x 73.3 24 x 5.1 x 61	94.6 x 70.1 x 33 58.4 x 25.1 x 186.2 61 x 13 x 154.9	7.7 9.6 4.3	0.22 0.27 0.12

The world leader in electric fireplaces.

## Marana Electric Fireplace

SGFP-500-C

#### **Media Console**

Elevated above a modern stainless steel firebox enclosure, the sturdy, smoked-glass top creates a sleek display space for the latest wide-screen TVs. Medium cherry cabinets, accented with smoked-glass doors, provide ample room for storing equipment, DVDs and other essentials.







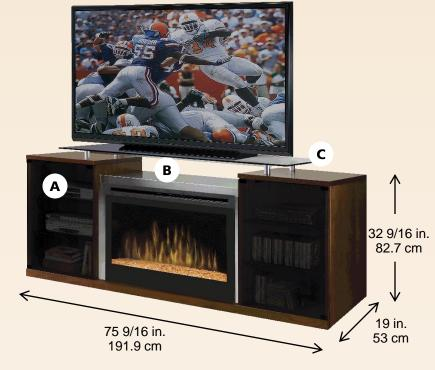
Stainless steel Ele firebox enclosure top

Elevated glass

Smoked glass cabinet doors

#### **Firebox**

- 33" self-trimming widescreen electric firebox
- Patented, life-like flame effect
- Light shines and reflects off the asymmetrical-sized glass pieces creating an effect that is as alluring as it is contemporary
- On-demand heat with thermostat control
- · Interior light and flame speed control
- Flame operates with or without heat
- 2¢ / hour with flame only
   7¢ / hour with flame and heat\*
- 120 Volts / 1.000 Watts / 3.415 BTU



Component	Inches			cm		
Storage	w	Н	D	w	Н	D
A – Sides	18	28*	20	45.7	71.1*	50.8
B – Center opening	36	4.5	16.5	91.4	11.4	41.9
C – Glass shelf	57.25	0.4	21	144.9	1	50

<sup>\*</sup>Two adjustable shelves





TV and accessories not included

Model #	Description	lbs / kg	UPC	Wty.†	Carton Dimensions (W x H x D)		Cube	
SGFP-500-C	Black media console package with 33" self trimming electric firebox.	320 / 146			Inches	cm	ft³	m³
Package consists of three cartons:	DFG3033 – 33 " electric firebox SAM-C-5000B – Media console base SAM-C-5000T – Media console top	60 / 27.5 176 / 80 84 / 38.2	781052 061316 781052 054516 781052 054523	5 yr. 1 yr. 1 yr.	37.3 x 27.6 x 13 23 x 9.9 x 73.3 24 x 5.1 x 61	94.6 x 70.1 x 33 58.4 x 25.1 x 186.2 61 x 13 x 154.9	7.7 9.6 4.3	0.22 0.27 0.12

The world leader in electric fireplaces.

## Montgomery Electric Fireplace GDS25-N1057

#### **Media Console**

Traditional corner media fireplace featuring picture frame molding fascia with mitred corners. The Montgomery has a multi-stepped base, a matching crown molding top with cable management and an open center storage for media devices.



Component storage



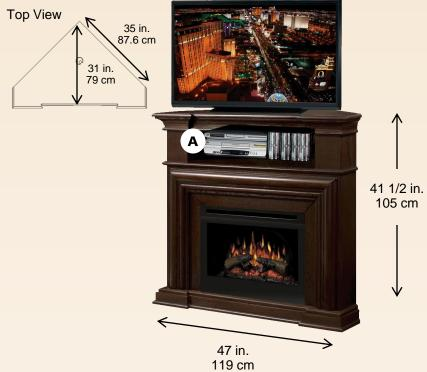
Multi-stepped hearth



Picture frame molding fascia

#### Firebox

- 25" self-trimming widescreen electric firebox
- Patented, life-like flame effect
- · On-demand heat with thermostat control
- Flame operates with or without heat
- 2¢ / hour with flame only
   7¢ / hour with flame and heat\*
- 120 Volts / 880 Watts / 3,000 BTU



Component	Inches			cm			
Storage	W	Н	D	W	Н	D	
A – Center	30.5	6.75	18	77.5	17.1	45.7	





#### TV and accessories not included

Model #	Description	lbs / kg	UPC	Wty.†	Carton Dimensions (W x H x D)		Cube	
GDS25-N1057	Nutmeg corner media console package with 25" self	158.6 / 73			Inches	cm	ft <sup>3</sup>	m³
Package consists of two cartons:	trimming widescreen electric firebox.  DF2550 – 25" widescreen electric firebox  DM25-N1057 – Media console	39.6 / 18 119 / 55	781052 057395 781052 059641	2 yr. 1 yr.	29.6 x 23.4 x 12.9 50.1 x 12.6 x 22.1	75.2 x 59.4 x 32.8 127 x 32 x 56	5.2 8.1	0.15 0.23

The world leader in electric fireplaces.

## Montgomery Electric Fireplace GDS25-N1057G

#### **Media Console**

Traditional corner media fireplace featuring picture frame molding fascia with mitred corners. The Montgomery has a multi-stepped base, a matching crown molding top with cable management and an open center storage for media devices.



Component storage



Multi-stepped hearth

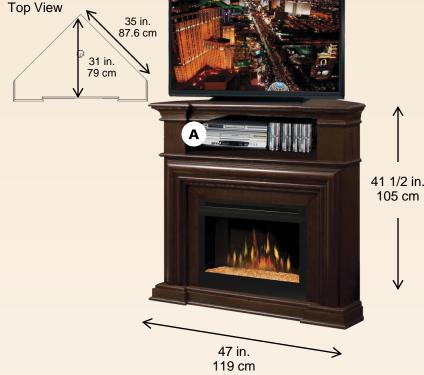


Picture frame molding fascia

#### **Firebox**

- 25" self-trimming widescreen electric firebox
- Patented, life-like flame effect
- Light shines and reflects off the asymmetrical-sized glass pieces creating an effect that is as alluring as it is contemporary
- On-demand heat with thermostat control
- Flame operates with or without heat
- 2¢ / hour with flame only
   7¢ / hour with flame and heat\*
- 120 Volts / 880 Watts / 3,000 BTU

TV and accessories not included



Component	Inches			cm			
Storage	W	Н	D	W	Н	D	
A – Center	30.5	6.75	18	77.5	17.1	45.7	





Model #	Description	lbs / kg	UPC	Wty.†	Carton Dimensions (W x H x D)		Cube	
GDS25-1057EG	Espresso corner media console package with 25" self	137 / 62.3			Inches	cm	ft³	m³
Package consists of two cartons:	trimming widescreen electric firebox.  DFG2562– 25" widescreen electric firebox  DM25-N1057 – Media console	40 / 18 97 / 44.1	781052 061552 781052 059641	2 yr. 1 vr.	29.6 x 23.4 x 12.9 50.1 x 12.6 x 22.1	75.2 x 59.4 x 32.8 127 x 32 x 56	5.2 8.1	0.15 0.23

The world leader in electric fireplaces.

## Montgomery Electric Fireplace GDS25-1057E

#### **Media Console**

Traditional corner media fireplace featuring picture frame molding fascia with mitred corners. The Montgomery has a multi-stepped base, a matching crown molding top with cable management and an open center storage for media devices.



Component storage



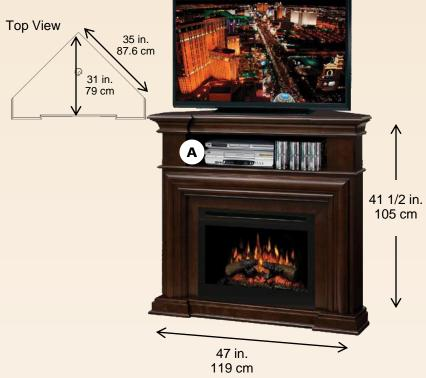
Multi-stepped hearth



Picture frame molding fascia

#### **Firebox**

- 25" self-trimming widescreen electric firebox
- Patented, life-like flame effect
- · On-demand heat with thermostat control
- Flame operates with or without heat
- 2¢ / hour with flame only
   7¢ / hour with flame and heat\*
- 120 Volts / 880 Watts / 3,000 BTU



Component	Inches	ches			cm			
Storage	W	Н	D	W	Н	D		
A – Center	30.5	6.75	18	77.5	17.1	45.7		





#### TV and accessories not included

Model #	Description	lbs / kg	UPC	Wty.†	Carton Dimensions (W x H x D)		Cube	
GDS25-1057E	Espresso corner media console package with 25" self trimming widescreen electric firebox.	158.6 / 73			Inches	cm	ft <sup>3</sup>	m³
Package consists of two cartons:	DF2550 – 25" widescreen electric firebox.  DM25-1057E – Media console	39.6 / 18 119 / 55	781052 057395 781052 062313	2 yr. 1 yr.	29.6 x 23.4 x 12.9 50.1 x 12.6 x 22.1	75.2 x 59.4 x 32.8 127 x 32 x 56	5.2 8.1	0.15 0.23

The world leader in electric fireplaces.

## Montgomery Electric Fireplace GDS25-1057EG

#### **Media Console**

Traditional corner media fireplace featuring picture frame molding fascia with mitred corners. The Montgomery has a multi-stepped base, a matching crown molding top with cable management and an open center storage for media devices.



Component storage



Multi-stepped hearth



Picture frame molding fascia

#### **Firebox**

- 25" self-trimming widescreen electric firebox
- Patented, life-like flame effect
- Light shines and reflects off the asymmetrical-sized glass pieces creating an effect that is as alluring as it is contemporary
- On-demand heat with thermostat control
- Flame operates with or without heat
- 2¢ / hour with flame only
   7¢ / hour with flame and heat\*
- 120 Volts / 880 Watts / 3,000 BTU

TV and accessories not included



Component Storage	Inches			cm			
	W	Н	D	W	Н	D	
A – Center	30.5	6.75	18	77.5	17.1	45.7	

119 cm





Model #	Description	lbs / kg	UPC	Wty.†	Carton Dimensions (W x H x D)		Cube	
GDS25-1057EG	Espresso corner media console package with 25" self trimming widescreen electric firebox.	137 / 62.3			Inches	cm	ft³	m³
Package consists of two cartons:	DFG2562– 25" widescreen electric firebox DM25-1057E – Media console	40 / 18 97 / 44.1	781052 061552 781052 062313	2 yr. 1 yr.	29.6 x 23.4 x 12.9 50.1 x 12.6 x 22.1	75.2 x 59.4 x 32.8 127 x 32 x 56	5.2 8.1	0.15 0.23

The world leader in electric fireplaces.

## **Novara Electric Fireplace**

**SAP-300-B** 

#### **Media Console**

The Novara elegantly blends contemporary styling with the world's most realistic flame effect. Designed to support flat panel televisions up to 60", the Novara boasts a striking black finish with minimalist smoked glass shelves.



Component storage



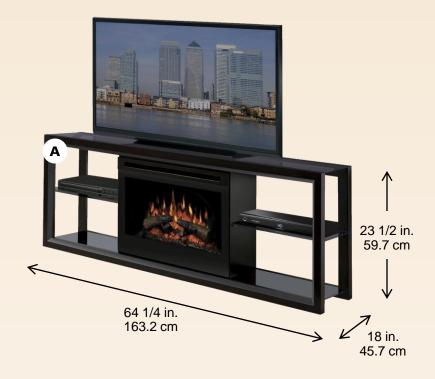
Easy access to storage



Smoked glass shelves

#### **Firebox**

- 25" self-trimming widescreen electric firebox
- · Patented, life-like flame effect
- · On-demand heat with thermostat control
- · Flame operates with or without heat
- 2¢ / hour with flame only
   7¢ / hour with flame and heat\*
- 120 Volts / 880 Watts / 3,000 BTU



Component	Inches	Inches			cm			
Storage	W	Н	D	W	Н	D		
A – Sides	17.25	18.5	16	43.8	47	40.6		





#### TV and accessories not included

Model #	Description	lbs / kg	UPC	Wty.†	Carton Dimensions (W x H x D)		Cube	
SAP-300-B	Black media console package with 25" self trimming	220.6/			Inches	cm	ft³	m³
Package consists of	widescreen electric firebox.  DF2550 – 25" widescreen electric firebox	100.3 39.6 / 18	781052 057395	2 yr.	29.6 x 23.4 x 12.9	75.2 x 59.4 x 32.8	5.2	0.15
two cartons:	SAM-B-3000 – Media console	119 / 54.1	781052 057595 781052 056695	1 yr.	67 x 8.5 x 26.3	170.2 x 21.7 x 66.8	8.7	0.13

The world leader in electric fireplaces.

## **Novara Electric Fireplace**

SGFP-300-B

#### **Media Console**

The Novara elegantly blends contemporary styling with the world's most realistic flame effect. Designed to support flat panel televisions up to 60", the Novara boasts a striking black finish with minimalist smoked glass shelves.



Component storage



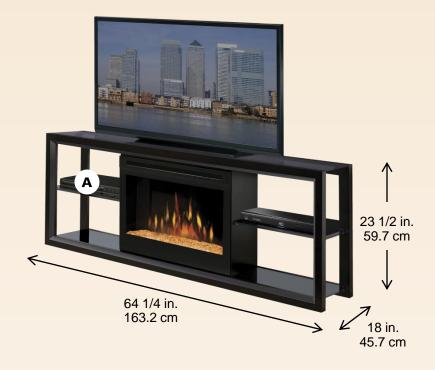
Easy access to storage



Smoked glass shelves

#### **Firebox**

- 25" self-trimming widescreen electric firebox
- · Patented, life-like flame effect
- Light shines and reflects off the asymmetrical-sized glass pieces creating an effect that is as alluring as it is contemporary
- On-demand heat with thermostat control
- Flame operates with or without heat
- 2¢ / hour with flame only
   7¢ / hour with flame and heat\*
- 120 Volts / 880 Watts / 3,000 BTU



Component	Inches	Inches			cm			
Storage	W	Н	D	W	Н	D		
A – Sides	17.25	18.5	16	43.8	47	40.6		





#### TV and accessories not included

Model #	Description	lbs / kg	UPC	Wty.†	Carton Dimensions (W x H x D)		Cube	
SGFP-300-B	Black media console package with 25" self trimming	220.6/			Inches	cm	ft³	m³
	widescreen electric firebox.	100.3						
Package consists of	DFG2562–25" widescreen electric firebox	40 / 18	781052 061552	2 yr.	29.6 x 23.4 x 12.9	75.2 x 59.4 x 32.8	5.2	0.15
two cartons:	SAM-B-3000 – Media console	119 / 54.1	781052 056695	1 yr.	67 x 8.5 x 26.3	170.2 x 21.7 x 66.8	8.7	0.25

The world leader in electric fireplaces.

## **Novara Electric Fireplace**

**SAP-300-W** 

#### **Media Console**

The Novara elegantly blends contemporary styling with the world's most realistic flame effect. Designed to support flat panel televisions up to 60", the Novara boasts a clean white finish with minimalist smoked glass shelves.



Component storage



Smoked glass shelves



Picture frame inspired chamfered edge

# 23 1/2 in. 59.7 cm 64 1/4 in. 163.2 cm 18 in. 45.7 cm

#### **Firebox**

- 25" self-trimming widescreen electric firebox
- Patented, life-like flame effect
- On-demand heat with thermostat control
- Flame operates with or without heat
- 2¢ / hour with flame only
   7¢ / hour with flame and heat\*
- 120 Volts / 880 Watts / 3,000 BTU

Component	Inches			cm			
Storage	W	Н	D	w	Н	D	
A – Sides	17.25	18.5	16	43.8	47	40.6	





#### TV and accessories not included

Model #	Description	lbs / kg	UPC	Wty.†	Carton Dimensions (W x H x D)		Cube	
SAP-300-W	White media console package with 25" self trimming	220.6/			Inches	cm	ft³	m³
Package consists of	widescreen electric firebox.  DF2550 – 25" widescreen electric firebox	100.3 39.6 / 18	781052 057395	2 yr.	29.6 x 23.4 x 12.9	75.2 x 59.4 x 32.8	5.2	0.15
two cartons:	SAM-W-3000 – Media console	119 / 54.1	781052 057589	∠ yı.   1 yr.	67 x 8.5 x 26.3	170.2 x 21.7 x 66.8	8.7	0.13

The world leader in electric fireplaces.

## **Novara Electric Fireplace**

**SGFP-300-W** 

#### **Media Console**

The Novara elegantly blends contemporary styling with the world's most realistic flame effect. Designed to support flat panel televisions up to 60", the Novara boasts a clean white finish with minimalist smoked glass shelves.



Component storage



Smoked glass shelves



Picture frame inspired chamfered edge

# 23 1/2 in. 59.7 cm 64 1/4 in. 163.2 cm 18 in. 45.7 cm

#### **Firebox**

- 25" self-trimming widescreen electric firebox
- Patented, life-like flame effect
- Light shines and reflects off the asymmetrical-sized glass pieces creating an effect that is as alluring as it is contemporary
- On-demand heat with thermostat control
- Flame operates with or without heat
- 2¢ / hour with flame only
   7¢ / hour with flame and heat\*
- 120 Volts / 880 Watts / 3,000 BTU

TV and accessories not included

Component	Inches			cm		
Storage	W	Н	D	W	Н	D
A – Sides	17.25	18.5	16	43.8	47	40.6





Model #	Description	lbs / kg	UPC	Wty.†	Carton Dimensions (W x H x D)		Cube	
SGFP-300-W	White media console package with 25" self trimming	220.6/			Inches	cm	ft³	m³
	widescreen electric firebox.	100.3						
Package consists of	DFG2562–25" widescreen electric firebox	40 / 18	781052 061552	2 yr.	29.6 x 23.4 x 12.9	75.2 x 59.4 x 32.8	5.2	0.15
two cartons:	SAM-W-3000 – Media console	119 / 54.1	781052 057589	1 yr.	67 x 8.5 x 26.3	170.2 x 21.7 x 66.8	8.7	0.25

The world leader in electric fireplaces.

## Windham Electric Fireplace

#### DFP25-MA1015

#### **Media Console**

Elevated above a bowed cabinet, the sturdy, smoked-glass top creates a sleek display space for the latest wide-screen TVs. A rich mocha cabinet with smoked-glass doors, provides ample room for storing equipment, DVDs and other essentials.







Media storage

Elevated glass

Smoked glass cabinet doors

#### **Firebox**

- 25" self-trimming widescreen electric firebox
- · Patented, life-like flame effect
- On-demand heat with thermostat control
- Flame operates with or without heat
- 1¢ / hour with flame only
   4¢ / hour with flame and heat\*
- 120 Volts / 880 Watts / 3,000 BTU



Component	Inches			cm		
Storage	W	Н	D	W	Н	D
A – Component areas (left and right)	23	3 1/2	15	58.4	8.9	38.1
B – Sides* C – Glass shelf	11 3/4 53	19	15 20 3/4	29.9 134.6	48.3	38.1 52.7





#### TV and accessories not included

Model #	Description	lbs / kg	UPC	Wty.†	Carton Dimensions (W x H x D)		Cube	
DFP25-MA1015	Mocha media console package with 25" self trimming electric firebox.				Inches	cm	ft³	m³
Package consists of two cartons:	DF2550 – 25" widescreen electric firebox DM25-MA1015 – Media console	39.6 / 18 104 / 47.2	781052 057395 781052 061286	2 yr. 1 yr.	29.6 x 23.4 x 12.9 54.8 x 10.3 x 23	75.2 x 59.4 x 32.8 139 x 26 x 58	5.2 7.5	0.15 0.21

The world leader in electric fireplaces.

## Windham Electric Fireplace

### DFP25-MA1015G

#### **Media Console**

Elevated above a bowed cabinet, the sturdy, smoked-glass top creates a sleek display space for the latest wide-screen TVs. A rich mocha cabinet with smoked-glass doors, provides ample room for storing equipment, DVDs and other essentials.







Media storage

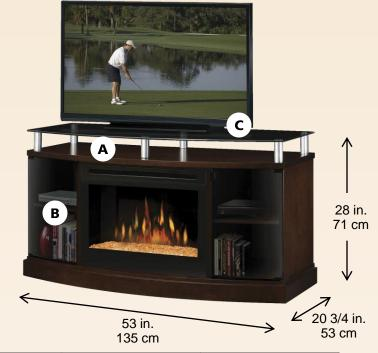
Smoked glass Elevated glass cabinet doors

#### **Firebox**

- 25" self-trimming widescreen electric firebox
- Patented, life-like flame effect
- Light shines and reflects off the asymmetrical-sized glass pieces creating an effect that is as alluring as it is contemporary
- On-demand heat with thermostat control
- Flame operates with or without heat
- 1¢ / hour with flame only 4¢ / hour with flame and heat\*

TV and accessories not included

120 Volts / 880 Watts / 3,000 BTU



Component	Inches			cm			
Storage	w	Н	D	w	Н	D	
A – Component areas (left and right)	23	3 1/2	15	58.4	8.9	38.1	
B – Sides* C – Glass shelf	11 3/4 53	19	15 20 3/4	29.9 134.6	48.3	38.1 52.7	





No carbon monoxide or emissions, glass stays cool-to-touch

ft3

m<sup>3</sup>

Model #	Description	lbs / kg	UPC	Wty. <sup>⊤</sup>	Carton Dimension	s (W x H x D)
DFP25-MA1015G	Mocha media console package with 25" self trimming	144 / 65.4			Inches	cm
	electric firebox.					
Package consists of	DFG2562–25" widescreen electric firebox	40 / 18	781052 061552	2 yr.	29.6 x 23.4 x 12.9	75.2 x 59.4 x 32.8

5.2 0.15 two cartons: DM25-MA1015 - Media console 781052 061286 1 yr. 54.8 x 10.3 x 23 139 x 26 x 58 7.5 0.21